

**GLENN HEGAR • TEXAS COMPTROLLER OF PUBLIC ACCOUNTS** 

# A FIELD GUIDE TO THE TAXES OF TEXAS

very year, the state of Texas collects billions of dollars in state taxes and fees, federal receipts and other sources of revenue. These funds are used to pay for all of the responsibilities of the state government, including the education of more than **5.4 million** public school students and the provision of health insurance for **5.7 million** low-income Texans.

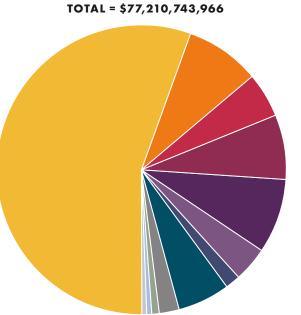
This guide provides an overview of the major Texas state taxes. Read on to:

- learn how major taxes have contributed to state revenue during the past 10 years;
- · see revenue collections, estimates and allocations on one page; and
- connect to other in-depth resources about state taxes and finances.

The data represented in this report are available in accessible data form (Excel).

### State Tax Revenue By Source

All Funds, Excluding Trusts



Texas' total tax revenue rose by 25.6 percent in fiscal 2022, to \$77.2 billion. Sales, oil production and natural gas production taxes each had multiple months of record high revenue collections during the year.

% OF	
TAXES	SALES AND USE TAXES
55.7%	\$42,971,903,533
MOTOR	VEHICLE SALES AND RENTAL TAXES
8.4%	\$6,449,088,180
	MOTOR FUEL TAXES
<b>4.9</b> %	\$3,783,903,672
	FRANCHISE TAX
7.3%	\$5,672,908,453
	OIL PRODUCTION TAX
8.2%	\$6,361,687,478
	INSURANCE TAXES
4.0%	\$3,121,923,353
	CIGARETTE AND TOBACCO TAXES
1.6%	\$1,210,716,010
	NATURAL GAS PRODUCTION TAX
5.8%	\$4,469,945,456
	ALCOHOLIC BEVERAGES TAXES
2.1%	\$1,643,972,348
	HOTEL OCCUPANCY TAX
0.9%	\$699,939,242
	UTILITY TAXES
0.7%	\$556,661,720
	OTHER TAXES
0.3%	\$268,094,522

Source: Annual Cash Report 2022, Texas Comptroller of Public Accounts Note: Percentages may not sum to 100.0 due to rounding.

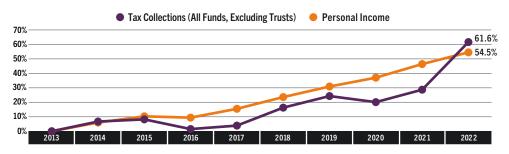
#### STATE TAX COLLECTIONS AND PERSONAL INCOME

FISCAL 2013-2022

#### **Cumulative Growth Rates**

State tax collections saw higher cumulative growth rates than Texas personal income before fiscal 2014. Collections declined in 2016 due to franchise tax cuts and a slowdown in the oil and gas industries. Tax collections rebounded in 2018 due mostly to increased remittances from taxpayers in the oil and gas industries and rose moderately in 2019 as taxable spending in these industries plateaued.

Some tax categories saw record year-over-year declines in fiscal 2020 collections due to the COVID-19 pandemic and a collapse in oil prices. As the Texas economy began to recover and oil prices rebounded, tax collections in nearly every category grew in fiscal 2021. In fiscal 2022, state tax collections saw record growth due to a vigorous economic rebound from the pandemic, high energy prices and inflation.



#### Where Does Texas' Tax Revenue Come From?

While Texas is a relatively low-tax state, it relies on revenue generated by more than 30 different taxes to fund the functions of state government. Nearly all of this revenue is generated by the following major taxes:

- Texas imposes a 6.25 percent **sales and use tax** on sales, leases and rentals of goods as well as on taxable services such as telecommunications and amusement services.
- Texas' severance taxes are imposed on entities that extract nonrenewable natural resources such as oil or natural gas. They are levied at rates of 4.6 percent of market value for oil and condensate and 7.5 percent of market value for natural gas. Revenues from these taxes are highly variable depending on market conditions.
- Texas taxes *motor vehicle sales* at a rate of 6.25 percent of the sales price minus any trade-in allowance. *Motor vehicle rentals* are taxed at 6.25 percent or 10 percent of gross receipts depending on the length of the rental contract.
- The state's *insurance taxes* include a number of premium taxes levied at rates ranging from 0.5

percent to 4.85 percent of gross premiums, as well as various maintenance taxes.

- Texas' motor fuel tax rates can vary depending on the type of fuel; the two most common, gasoline and diesel, are both taxed at 20 cents per gallon.
- Texas' "sin" taxes are levied on tobacco and alcoholic beverage products. The largest taxes in revenue terms are the cigarette tax, levied at \$1.41 per pack of 20, and mixed beverage taxes, imposed on consumers at 8.25 percent of the sales price and on business permit holders at 6.7 percent of gross receipts.
- The state's *franchise tax* is imposed on certain kinds of businesses operating in Texas, such as corporations, banks, limited liability corporations and partnerships.
   Of the millions of businesses across the state, only about 160,000 filers usually owe any franchise tax.

#### Where Does Texas' Tax Revenue Go?

#### For accounting and budgeting purposes, state revenue is deposited or transferred into various funds, with most going into the General Revenue Fund (GR) for appropriation by the Legislature. Some tax revenue, however, is deposited directly or transferred into special funds for specific purposes. Three of the state's most prominent special revenue funds are the State Highway Fund (SHF), the Property Tax Relief Fund (PTRF) and the Economic Stabilization Fund (ESF).

The SHF is used for the construction, maintenance and policing of public roads. Historically, the primary revenues for this fund have been federal receipts, 75 percent of motor fuel tax net collections, most motor vehicle registration fees and, since fiscal 2015, one-half of 75 percent of oil production and natural gas production tax revenues exceeding fiscal 1987 collections in any fiscal year. Beginning in fiscal 2018, based on a constitutional amendment approved by Texas voters in 2015, the first \$2.5 billion of state sales tax collections in excess of \$28 billion a fiscal year were transferred to the SHF. The constitutional amendment also called for depositing 35 percent of motor vehicle sales and rental tax collections in excess of \$5 billion to the SHF, a threshold that first was met in fiscal 2021. In the **2024-25 biennium**, the Comptroller's office estimates the SHF will receive **\$34.2 billion** from all sources.

The PTRF is used along with GR and other funds to finance the state's K-12 public education system. The major revenue sources for this fund include the amount of franchise tax collections generated by its restructuring in fiscal 2008, and revenue from the \$1 increase in the cigarette tax rate implemented in fiscal 2007. Over the **2024-25 biennium**, the Comptroller's office estimates the PTRF will receive **\$5.2 billion** from all revenue sources.

The ESF, also known as the Rainy Day Fund, receives one-half of 75 percent of oil production and natural gas production tax revenues in any fiscal year that exceeds fiscal 1987 collections, and one-half of any unencumbered GR surplus remaining at the end of each biennium. It is estimated there will be an unencumbered GR balance transfer into the ESF of **\$5.7 billion** in fiscal 2024, in addition to a **\$3.3 billion** transfer of severance taxes. With the transfer of severance taxes in fiscal 2025, the constitutional ESF cap is expected to be reached for the first time in its existence. A portion of the severance tax transfer (an estimated \$689 million) as well as interest earnings from the fund (an estimated \$184 million) will be retained in GR and available for general-purpose spending.

#### State Highway Fund (SHF)

	FISCAL 2022	FISCAL 2023	FISCAL 2024	FISCAL 2025
	ACTUAL	ESTIMATED	ESTIMATED	ESTIMATED
Total State Revenue	\$9,268,398,634	\$11,910,332,000	\$11,540,978,000	\$11,774,127,000
Total Federal Income	\$4,347,534,692	\$5,344,141,000	\$5,434,901,000	\$5,404,254,000
Total Revenue	\$13,615,933,326	\$17,254,473,000	\$16,975,879,000	\$17,178,381,000

#### **Property Tax Relief Fund (PTRF)**

	FISCAL 2022	FISCAL 2023	FISCAL 2024	FISCAL 2025
	ACTUAL	ESTIMATED	ESTIMATED	ESTIMATED
Total Revenue	\$2,416,643,268	\$2,627,404,000	\$2,566,666,000	\$2,664,718,000

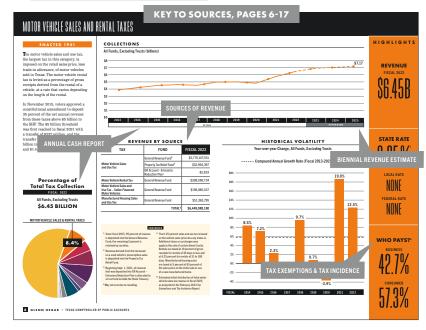
#### **Economic Stabilization Fund (ESF)**

	FISCAL 2022	FISCAL 2023	FISCAL 2024	FISCAL 2025
	ACTUAL	ESTIMATED	ESTIMATED	ESTIMATED
Ending Cash Balance	\$3,567,923,027	\$2,470,956,346	\$5,854,374,240	\$6,064,117,213
Ending Invested Balance	\$7,239,993,274	\$11,245,582,788	\$17,665,608,501	\$21,061,549,188
Total Ending Balance	\$10,807,916,301	\$13,716,539,135	\$23,519,982,741	\$27,125,666,401
ESF Cap	\$20,260,891,219	\$20,260,891,219	\$26,379,726,626	\$26,379,726,626

4 GLENN HEGAR • TEXAS COMPTROLLER OF PUBLIC ACCOUNTS

#### Want More Details?

The Comptroller's office publishes many reports that assist state government planning and decision-making and account for state spending to the taxpayers of Texas. This guide highlights some of the current data from several of these reports and provides links to find more in-depth or updated data. The full reports can be found at comptroller.texas.gov/transparency/reports.



#### Net State Revenue By Source

FISCAL 2022 • ALL FUNDS, EXCLUDING TRUSTS				
SOURCE	REVENUE	CHANGE FROM FISCAL 2021		
Tax Collections	\$77,210,743,966	25.6%		
Federal Income	\$72,738,692,426	-11.2%		
Licenses, Fees, Fines and Penalties	\$6,531,677,073	2.9%		
State Health Service Fees and Rebates	\$10,284,816,381	51.4%		
Net Lottery Proceeds	\$3,058,250,726	3.5%		
Land Income	\$4,311,839,588	100.8%		
Interest and Investment Income	\$2,438,012,637	23.4%		
Settlements of Claims	\$662,336,095	-13.0%		
Escheated Estates	\$1,011,742,238	27.7%		
Sales of Goods and Services	\$314,128,504	-2.2%		
Other Revenue	\$4,782,600,813	-4.1%		
Total Net Revenue	\$183,344,840,447	7.5%		

#### **Non-tax Revenue**

The state's major non-tax revenue sources are federal income, fees and licenses, state health-related fees and rebates, state lottery proceeds, land income and proceeds from the state's investments.

#### **Taxes That Texas Does Not Levy**

Texas does not collect a state property tax. Property taxes are levied by local governmental entities, school districts and special purpose districts (see p. 20).

Texans pay federal income taxes, but not state or local income taxes. Federal dollars contributed **40 percent** of total state net revenue in **fiscal 2022**.

# SALES AND USE TAXES

#### ENACTED 1961

**S**ales and use taxes are the state's single largest source of tax revenue, raising about 56 cents of every state tax dollar in fiscal 2022. The sales tax generally is imposed on final sales, rentals and leases of tangible personal property – physical goods or their classified equivalent – and on sales of certain services, such as amusements, telephone services and the repair of tangible personal property.

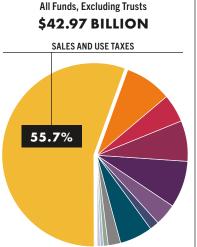
Starting in fiscal 2018, a constitutional amendment requires up to \$2.5 billion to be transferred to the SHF from net sales tax revenue in excess of \$28 billion each fiscal year.

The 2019 passage of House Bill (HB) 1525 by the 86th Legislature, requiring online marketplace providers to collect taxes on sales made through their platforms, has resulted in additional sales tax collections of \$3.2 billion through fiscal 2022 and will bring in an estimated additional \$1.5 billion in fiscal 2023 and \$3.3 billion in 2024-25. This revenue is deposited outside GR to the Tax Reduction and Excellence in Education Fund.

Percentage of

**Total Tax Collection** 

FISCAL 2022



#### COLLECTIONS

TAX

Limited Sales and Use Tax

Prepayments of Limited Sales and Use Tax

**Boat and Boat Motor** 

Sales and Use Tax<sup>3</sup>

Limited Sales and

Use Tax - State<sup>4</sup>

Fireworks Tax<sup>5</sup>

Interest on Retail Credit Sales

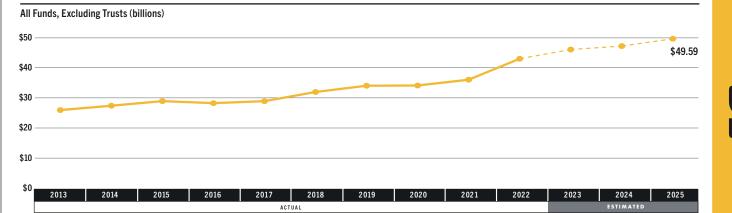
Discount for Sales Tax - State

Agencies and Higher Education

<sup>1</sup> Taxes on certain sporting goods are

constitutionally appropriated to the Texas

Parks and Wildlife Department and Texas



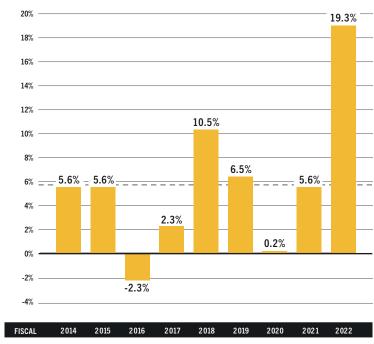
### REVENUE FISCAL 2022

HIGHLIGHTS

**HISTORICAL VOLATILITY** 

Year-Over-Year Change, All Funds, Excluding Trusts

----- Compound Annual Growth Rate (Fiscal 2013-2022): 5.8%



# STATE RATE G.25% LOCAL RATE UPTO 2% FEDERAL RATE NONE

# BUSINESS

# 

Historical Commission. For additional information on special allocations, refer to the *Sources of Revenue* report. 2 Revenue from a 1.5 percent diesel equipment surcharge formerly deposited internet of the finite control to the sources of the so

equipment surcharge formerly deposited into the Texas Emissions Reduction Plan account was allocated to a trust fund outside the State Treasury beginning Sept. 1, 2021.

<sup>3</sup> County tax assessor-collectors or the Texas Parks and Wildlife Department may retain 5 percent of collections. <sup>4</sup> This amount represents the taxes collected on sales made by state agencies, departments, institutions, universities and colleges.

TOTAL<sup>6</sup>

**REVENUE BY SOURCE** 

FUND

General Revenue Fund<sup>1</sup>

GR Account - Emissions

Tax Reduction and Excellence

Reduction Plan<sup>2</sup>

in Education Fund

General Revenue Fund

FOOTNOTES

GR Account - Rural Volunteer

Fire Department Insurance

and Water Safety

Motor Fuel Lubricants Sales Tax State Highway Fund

GR Account - Game, Fish,

FISCAL 2022

\$28,257,179,426

\$1.350.300.000

\$13.196.914.371

\$111.479.970

\$6,846,095

\$37,500,000

\$10,734,050

\$2,951

\$650,226

\$238.420

\$42,971,903,533

\$58.022

<sup>5</sup> The 2 percent additional sales tax levied on fireworks was eliminated on Sept. 1, 2015; an equivalent amount now is transferred to GR Account – Rural Volunteer Fire Department Insurance from GR.

<sup>6</sup> May not sum due to rounding.

<sup>7</sup> Estimated initial distribution of total limited sales and use tax revenue in fiscal 2025, as projected in the February 2023 Tax Exemptions and Tax Incidence Report.

# MOTOR VEHICLE SALES AND RENTAL TAXES

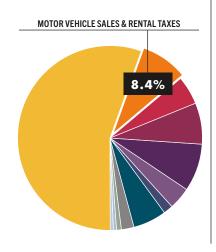
#### ENACTED 1941

The motor vehicle sales and use tax, the largest tax in this category, is imposed on the retail sales price, less trade-in allowance, of motor vehicles sold in Texas. The motor vehicle rental tax is levied as a percentage of gross receipts derived from the rental of a vehicle, at a rate that varies depending on the length of the rental.

In November 2015, voters approved a constitutional amendment to deposit 35 percent of the net annual revenue from these taxes above \$5 billion to the SHF. The \$5 billion threshold was first reached in fiscal 2021 with a transfer of \$237 million, and the transfer is projected to total \$1.1 billion in the 2022-23 biennium and \$1.4 billion in 2024-25.

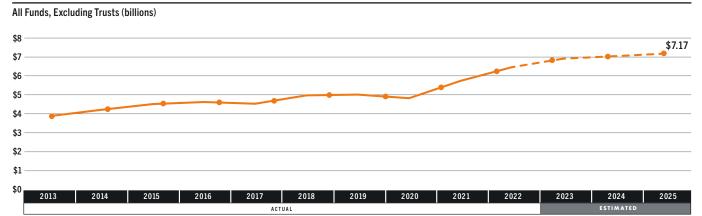
#### Percentage of Total Tax Collection FISCAL 2022

All Funds, Excluding Trusts \$6.45 BILLION



8 GLENN HEGAR • TEXAS COMPTROLLER OF PUBLIC ACCOUNTS

#### COLLECTIONS



# revenue fiscal 2022

HIGHLIGHTS

#### **REVENUE BY SOURCE**

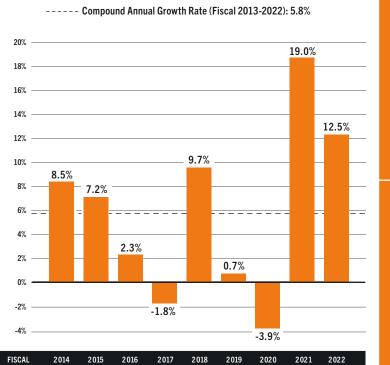
ТАХ	FUND	FISCAL 2022
	General Revenue Fund <sup>1</sup>	\$5,770,107,551
Motor Vehicle Sales and Use Tax	Property Tax Relief Fund <sup>2</sup>	\$32,956,397
	GR Account - Emissions Reduction Plan <sup>3</sup>	-\$2,833
Motor Vehicle Rental Tax	General Revenue Fund	\$398,580,734
Motor Vehicle Sales and Use Tax – Seller-Financed Motor Vehicles	General Revenue Fund	\$196,080,537
Manufactured Housing Sales and Use Tax	General Revenue Fund	\$51,365,795
	TOTAL <sup>4</sup>	\$6,449,088,180

#### FOOTNOTES

- <sup>1</sup> Since fiscal 2015, 95 percent of revenue is deposited into the General Revenue Fund; the remaining 5 percent is retained by counties.
- <sup>2</sup> Revenue derived from the tax based on a used vehicle's presumptive value is deposited into the Property Tax Relief Fund.
- <sup>3</sup> Beginning Sept. 1, 2021, all revenue that was deposited into GR Account – Emissions Reduction Plan is allocated to a trust fund outside the State Treasury.
  <sup>4</sup> May not sum due to rounding.

:	5	The 6.25 percent sales and use tax is based on the vehicle sales price less any trade-in. Additional taxes or surcharges may apply to the sale of certain diesel trucks. Rentals are taxed at 10 percent of gross receipts for rentals of 30 days or less and at 6.25 percent for rentals of 31 to 180 days. Manufactured housing sales are taxed at 5 percent of 65 percent of the sales price on the initial sale or use of a new manufactured home.
	~	

<sup>6</sup> Estimated initial distribution of total motor vehicle sales tax revenue in fiscal 2025, as projected in the February 2023 Tax Exemptions and Tax Incidence Report.



**HISTORICAL VOLATILITY** 

Year-Over-Year Change, All Funds, Excluding Trusts

LOCAL RATE NONE FEDERAL RATE

**STATE RATE** 

# BUSINESS 42.7%

CONSUMER

# MOTOR FUEL TAXES

#### ENACTED 1923

Motor fuel taxes are the state's consumption taxes on gasoline, diesel fuel and liquefied and compressed natural gas. In general, these taxes are charged on each gallon of fuel sold in Texas used to propel vehicles on Texas' public roads.

The rates for the gasoline and diesel fuel taxes last changed in 1991, when they were both increased from 15 cents to 20 cents per gallon.

**Percentage of** 

**Total Tax Collection** 

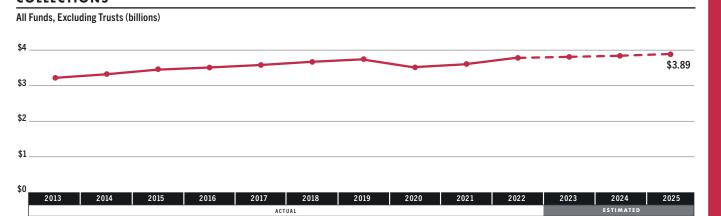
FISCAL 2022

All Funds, Excluding Trusts

**\$3.78 BILLION** 

MOTOR FUEL TAXES

#### COLLECTIONS



#### **REVENUE BY SOURCE**

ТАХ	FUND	FISCAL 2022
Gasoline Tax <sup>1</sup>	General Revenue Fund	\$2,785,478,351
Diesel Fuel Tax <sup>2</sup>	General Revenue Fund	\$991,921,297
Liquefied and Compressed Natural Gas Tax <sup>2</sup>	General Revenue Fund	\$6,504,024
	TOTAL <sup>3</sup>	\$3,783,903,672

#### FOOTNOTES

- <sup>1</sup> After deductions for refunds and other purposes, 25 percent is allocated to the Available School Fund; 50 percent is allocated to the State Highway Fund, and the remaining 25 percent also is deposited to the State Highway Fund, except that the first \$7.3 million is deposited to the County and Road District Highway Fund.
- <sup>2</sup> After deductions for refunds, 25 percent is allocated to the Available School Fund and 75 percent is allocated to the State Highway Fund.
- <sup>3</sup> May not sum due to rounding.

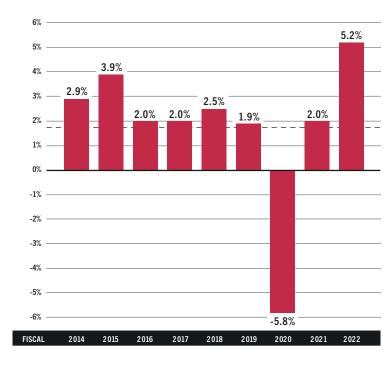
nd other	4	This rate is for gasoline and diesel fuel
ted to the		(eligible transit companies qualify for a
cent is		refund of 1 cent per gallon on gasoline
/ Fund; and		and 1/2 cent per gallon on diesel fuel).
is deposited		Liquefied natural gas and compressed
cept that		natural gas are taxed at 15 cents
ed to the		per gallon.
way Fund		

- <sup>5</sup> The federal tax rate for diesel fuel is 25 percent 24.4 cents per gallon. School 6 Estimated initial distribution of tatal
  - <sup>6</sup> Estimated initial distribution of total gasoline tax revenue in fiscal 2025, as projected in the February 2023 Tax Exemptions and Tax Incidence Report.



Year-Over-Year Change, All Funds, Excluding Trusts

----- Compound Annual Growth Rate (Fiscal 2013-2022): 1.8%



### STATE RATE SOLOO PER GALLO LOCAL RATE NONE

HIGHLIGHTS

REVENUE

FISCAL 2022

federal rate



4.9%

## FRANCHISE TAX

#### ENACTED 1907

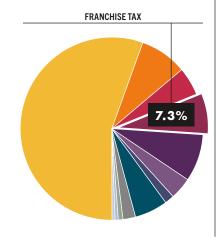
The franchise or "margins" tax is the current version of one of the state's oldest taxes, levied for the privilege of doing business in Texas. The tax due is based on an entity's apportioned taxable margin.1

In 2006, the Legislature made significant changes to the tax, including transitioning to the taxable margin as the sole base component and expanding the tax to limited partnerships, business trusts and other legal entities. These changes apply to reports due on or after Jan. 1, 2008.

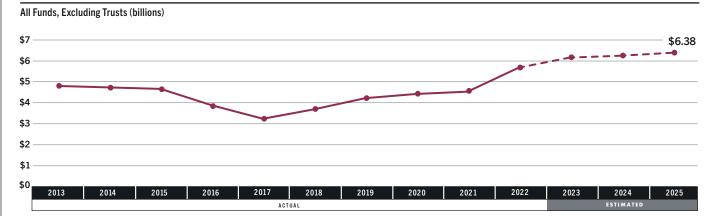
In 2015, the Legislature voted to reduce franchise tax rates by 25 percent, which took effect in fiscal 2016.

#### Percentage of **Total Tax Collection** FISCAL 2022

All Funds, Excluding Trusts \$5.67 BILLION



#### COLLECTIONS



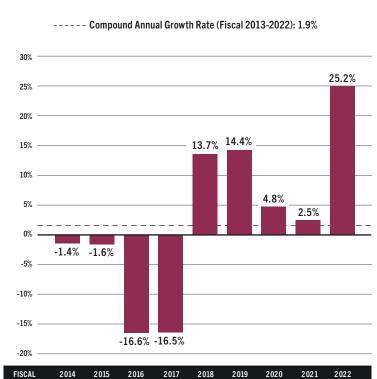
#### **REVENUE BY SOURCE** TAX FUND FISCAL 2022 General Revenue Fund<sup>2</sup> \$3,968,411,120 Franchise/Margins Tax Property Tax Relief Fund<sup>3</sup> \$1,701,872,536 Franchise Tax General Revenue Fund<sup>4</sup> \$2,624,797 **TOTAL**<sup>5</sup> \$5,672,908,453

#### FOOTNOTES

- <sup>1</sup> Taxable margin is defined as total revenue less the greater of (1) the cost of goods sold. (2) compensation. (3) 30 percent of total revenue or (4) \$1 million. An apportionment factor based on the portion of receipts that occurred in Texas then is applied.
- <sup>2</sup> The estimated amount of franchise tax revenues that would have been generated had the 2006 reforms not occurred.
- <sup>3</sup> All revenue exceeding the estimated amount that would have been brought in under the previous version of the franchise tax.
- <sup>4</sup> Reflects net payments and refunds related to franchise tax liability from reports due before the 2008 tax year.

#### <sup>5</sup> May not sum due to rounding. <sup>6</sup> A tax rate of 0.375 percent applies to

- taxpayers in the retail or wholesale trade; other taxpayers pay a rate of 0.75 percent. Firms with less than \$20 million in total revenues may elect to file an EZ return. The tax rate for EZ filers is 0.331 percent.
- 7 There is no federal franchise tax, but a corporate income tax is levied at 21 percent of net income.
- <sup>8</sup> Estimated initial distribution of total franchise tax revenue in fiscal 2025, as projected in the February 2023 Tax Exemptions and Tax Incidence Report.



#### HIGHLIGHTS

# REVENUE FISCAL 2022

**STATE RATE** 

**HISTORICAL VOLATILITY** Year-Over-Year Change, All Funds, Excluding Trusts

LOCAL RATE NUNE FEDERAL RATE NONE



# **OIL PRODUCTION TAX**

#### ENACTED 1905

The oil production tax is a severance tax on the removal of crude oil from Texas land. The rate has remained unchanged since 1951, longer than for any other major state tax.

Twenty-five percent of the revenue from this tax is allocated to the Foundation School Account, with the remaining amount deposited into GR. Portions of the amount deposited into GR may be transferred to the Economic Stabilization Fund and the State Highway Fund.

#### COLLECTIONS

TAX

<sup>1</sup> Twenty-five percent is statutorily dedicated

to public education funding and allocated

to the Foundation School Account.

<sup>2</sup> Or 4.6 cents on each barrel for oil

production, whichever is greater.

**Oil Production Tax** 

**REVENUE BY SOURCE** 

FUND

TOTAL

<sup>3</sup> Estimated initial distribution of total

franchise tax revenue in fiscal 2025.

as projected in the February 2023 Tax

Exemptions and Tax Incidence Report.

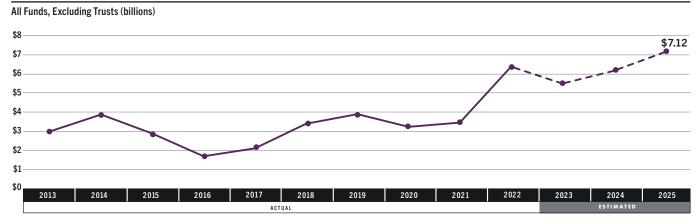
General Revenue Fund<sup>1</sup>

FOOTNOTES

FISCAL 2022

\$6.361.687.478

\$6,361,687,478



**STATE RATE** 

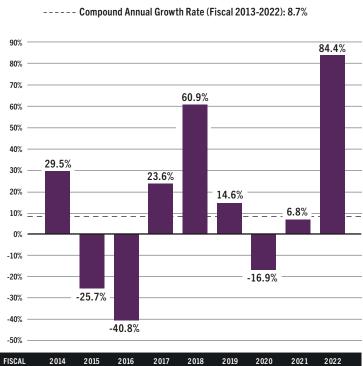


LOCAL RATE FEDERAL RATE NONF

WHO PAYS?<sup>3</sup>

**BUSINESS** 

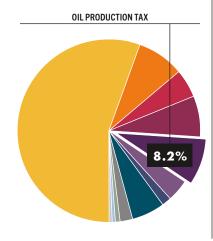
CONSUMER



**HISTORICAL VOLATILITY** Year-Over-Year Change, All Funds, Excluding Trusts

#### Percentage of **Total Tax Collection** FISCAL 2022

All Funds, Excluding Trusts **\$6.36 BILLION** 



14 GLENN HEGAR • TEXAS COMPTROLLER OF PUBLIC ACCOUNTS

#### HIGHLIGHTS

REVENUE

FISCAL 2022

# NATURAL GAS PRODUCTION TAX

#### ENACTED 1931

**N**atural gas production is taxed as part of Texas' severance tax structure, which taxes the removal of natural resources from the state.

Twenty-five percent of the revenue from this tax is deposited into the Foundation School Account, with the remaining amount deposited into GR. Portions of the amount deposited into GR may be transferred to the Economic Stabilization Fund and the State Highway Fund.

Percentage of

**Total Tax Collection** 

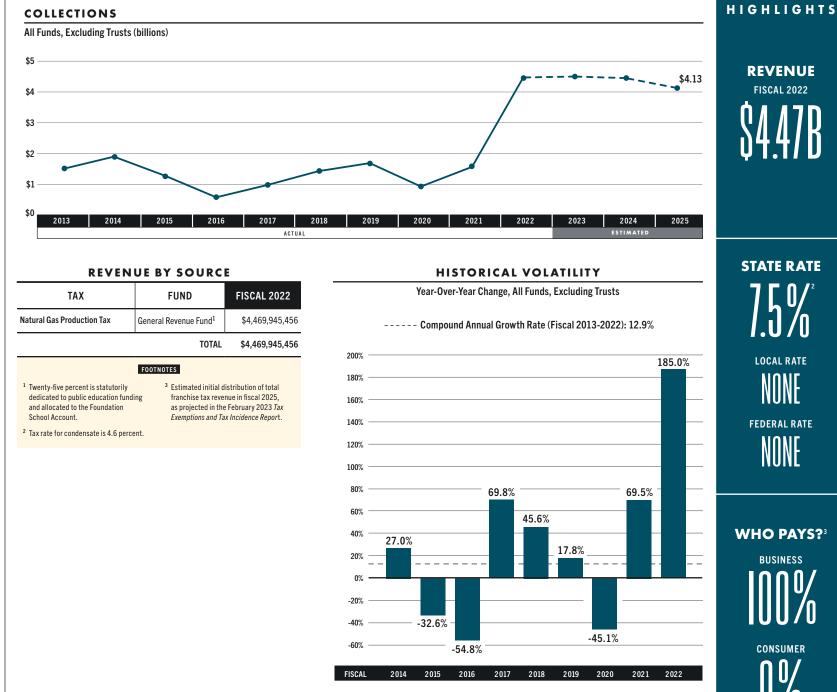
FISCAL 2022

All Funds, Excluding Trusts

**\$4.47 BILLION** 

NATURAL GAS PRODUCTION TAX

#### COLLECTIONS



**STATE RATE** LOCAL RATE NUNE FEDERAL RATE NUNE

BUSINESS

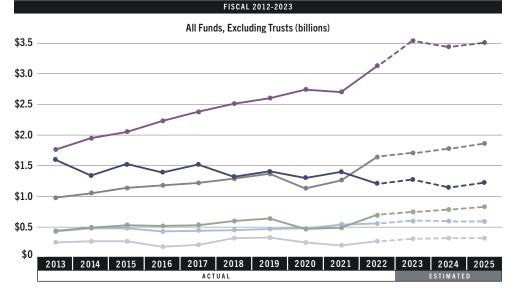
CONSUMER

FISCAL 2022

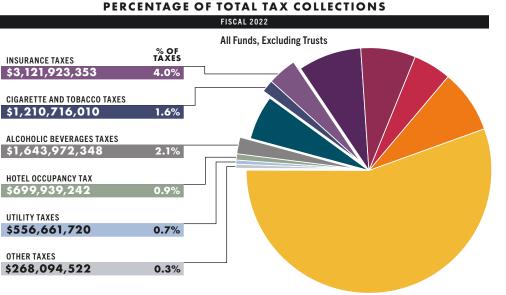
5.8%

# ADDITIONAL STATE TAXES

#### COLLECTIONS



TAX



#### INSURANCE TAXES

Insurance taxes include premium taxes and more than a dozen maintenance taxes collected on behalf of the Texas Department of Insurance. Insurance premium taxes generally apply to premiums paid on insurance that covers risk located in Texas.

#### FISCAL 2022 REVENUE: \$3.12 BILLION

		Cigarett
TAX	RATE	Gigarett
Life insurance and HMO	0.875% of the first \$450,000 1.75% in excess of \$450,000	Cigars a tobacco
Property and casualty insurance	1.6%	
Accident and health insurance	1.75%	
Unauthorized, independently procured and surplus lines insurance	4.85%	
Licensed captive insurance companies	0.5%	
Title insurance	1.35%	

#### CIGARETTE AND TOBACCO TAXES

Cigarette and tobacco taxes include the cigarette tax and the cigar and tobacco products taxes.

#### FISCAL 2022 REVENUE: \$1.21 BILLION

	RATE
tes	<b>\$70.50 per 1,000 cigarettes</b> weighing 3 pounds or less (\$1.41 per pack of 20)
and o products	Cigars weighing 3 pounds or less per 1,000 – <b>1 cent for each 10 cigars</b>
	Cigars weighing more than 3 pounds per 1,000 and retailing for not more than 3.3 cents each – <b>\$7.50 per 1,000</b>
	Cigars weighing more than 3 pounds per 1,000 and retailing for over 3.3 cents each, containing no substantial amount of non- tobacco ingredients – <b>\$11 per 1,000</b>
	Cigars weighing more than 3 pounds per 1,000 and retailing for over 3.3 cents each, containing a substantial amount of non- tobacco ingredients – <b>\$15 per 1,000</b>
	Each can or package of tobacco products

Lach can or package of tobacco products (other than cigars, cheroots or stogies) – \$1.22 per ounce and a proportionate rate on all fractional parts of an ounce

#### ALCOHOLIC BEVERAGES TAXES

Alcoholic beverages taxes consist of separate excise taxes on the first sale in Texas of liquor, malt beverages (malt liquor, ale and beer) and wine, as well as the mixed beverage gross receipts tax and mixed beverage sales tax on alcoholic beverages sold to consumers by mixed beverage and private club permittees.

#### FISCAL 2022 REVENUE: \$1.64 BILLION

ТАХ	RATE
Malt beverage	\$6.00 per 31-gallon barrel (19.4¢ per gallon)
Liquor	\$2.40 per gallon
Wine	$\begin{array}{l} \mbox{Alcohol volume} \leq 14\% - 20.4\mbox{$\wp$ per gallon;} \\ >14\% - 40.8\mbox{$\wp$ per gallon;} \\ \mbox{Sparkling wine} - 51.6\mbox{$\wp$ per gallon} \end{array}$
Mixed beverage	6.7% of gross receipts 8.25% sales tax

#### HOTEL OCCUPANCY TAX

The hotel occupancy tax is imposed on a person who pays for a hotel room or space that costs \$15 or more per day.

FISCAL 2022 REVENUE: \$0.7 BILLION

#### RATE

6% of room rate paid by occupant

#### UTILITY TAXES

Utility taxes are a group of three related revenue sources, including the gas, electric and water utility tax; the public utility gross receipts assessment; and the gas utility pipeline tax.

#### FISCAL 2022 REVENUE: \$0.56 BILLION

TAX	RATE
Gas, electric and water utility	Cities 1,000-2,499 population – 0.581% of gross receipts
	Cities 2,500-9,999 population – 1.070% of gross receipts
	Cities ≥10,000 population – 1.997% of gross receipts
Public utility gross receipts assessment	One-sixth of 1% of gross receipts
Gas utility pipeline	<b>0.5%</b> of gross income of gas utilities

#### **OTHER TAXES**

Other taxes include the cement tax, oil and gas well servicing tax, occupation tax, combative sports admissions tax, coinoperated amusement machine tax, unemployment assessments and the tax refunds to employers of recipients of Temporary Assistance for Needy Families.

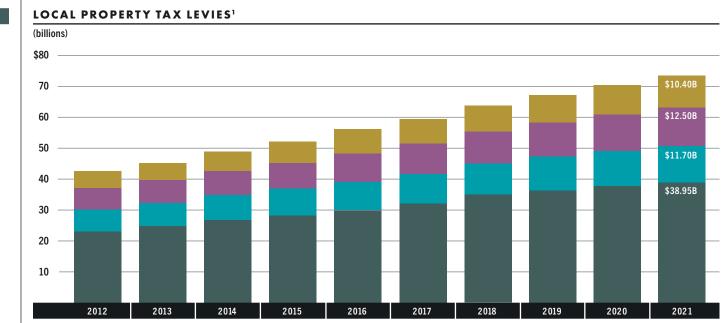
FISCAL 2022 REVENUE: \$0.27 BILLION

# LOCAL PROPERTY TAXES

#### ENACTED 1837

Property taxes are levied by counties, cities, school districts and special purpose districts such as community colleges and public hospitals. These local entities can levy a property tax by adopting a tax rate with two components: a maintenance and operations (M&O) rate, and an interest and sinking (I&S) rate (also referred to as debt service). A separate entity called a county appraisal district is responsible for determining the market value of each property within each county.

While the state of Texas has not levied a property tax since 1980, local property values have a direct impact on the state budget due to the nature of the school finance system.



# ENTITIES REPORTING BY TYPE (2021)<sup>1</sup> SPECIAL PURPOSE DISTRICTS: 2,088 CITIES: 1,088 COUNTIES: 254 SCHOOL DISTRICTS: 1.015

#### AVERAGE PROPERTY TAX RATES (2021)<sup>2</sup>

	M&0	I&S
School Districts	\$0.954	\$0.283
Cities	\$0.412	\$0.157
Counties (General Fund)	\$0.307	\$0.045

#### FOOTNOTES

- <sup>1</sup> The figures presented are calculated totals for each tax year based on data self-reported to the Comptroller's office and not actual total property tax levies. The Comptroller's office does not guarantee the accuracy of self-reported information.
- <sup>2</sup> Average property tax rates are weighted by calculated property tax levies and include only entities that report levying the respective tax to the Comptroller's office.
- <sup>3</sup> Rate limits represent the general rule applied to nearly all applicable entities. There may be cases, however, in which some entities can exceed this limit or are subject to a more restrictive tax rate limit.
- <sup>4</sup> Tax rate compression began in tax year 2019 as the result of HB 3, 86th Legislature, Regular Session. The maximum M&O tax rate for a school district is the district's

maximum compressed rate, as calculated by the Texas Education Agency based on estimated property value growth and provided to the district each August, plus up to an additional 17 cents.

- <sup>5</sup> Education Code Section 45.0031, sometimes referred to as the "50-cent test," requires school districts to demonstrate to the Attorney General's office their ability to pay the principal and interest on any proposed bonds, as well as all outstanding bonds, from a tax rate not to exceed 50 cents.
- <sup>6</sup> Tax Code Section 302.001 restricts Type B general law municipalities to an annual property tax rate of no more than 25 cents. Texas Constitution Article XI, Sections 4 and 5, restrict other general law and home-rule municipalities based on population size.

MAXIMUM RATES<sup>3</sup> (PER \$100 IN PROPERTY VALUE)

SCHOOL DISTRICTS

M&O VARIES BY DISTRICT<sup>4</sup> 1&5 \$0.50°

<u>CITIES</u>

GENERAL LAW CITIES<sup>6</sup> (POP. ≤ 5,000)

\$1.50

HOME RULE CITIES (POP. > 5,000)

\$2.50

#### <u>COUNTIES</u>

GENERAL FUND

\$0.80

FARM-TO-MARKET & FLOOD CONTROL

\$0.30

SPECIAL ROAD & BRIDGE

\$0.15

# LOCAL SALES TAXES

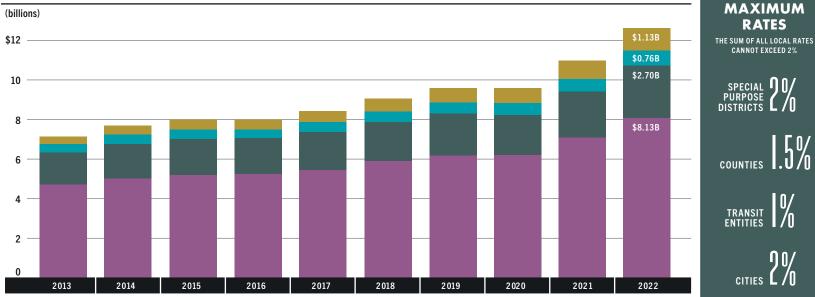
#### ENACTED 1967

Like state sales tax, local sales tax is imposed on final sales, rentals and leases of tangible personal property – physical goods or their classified equivalent and on sales of certain services, such as amusement, information and telephone services, as well as the repair of tangible personal property.

Local sales tax is collected by retailers across the state and remitted to the Comptroller's office along with state sales tax. The Comptroller then distributes the local portion of sales tax collections to local governmental entities each month.

The passage of HB 2153 by the 86th Legislature provided a single local tax rate for remote sellers. Remote sellers with total Texas revenue above \$500,000 are required to collect and remit local use taxes and may choose to collect the single local tax rate or the local tax based on the total local tax rate in effect at the destination. The single local tax rate for 2023 is 1.75 percent.

#### LOCAL SALES TAX ALLOCATIONS<sup>1</sup>



#### **ENTITIES BY TYPE<sup>2</sup>** SPECIAL PURPOSE DISTRICTS: 408 COUNTIES: 124 TRANSIT ENTITIES: 10 CITIES: 1.169

#### **AVERAGE SALES TAX RATES<sup>3</sup>**

SPECIAL PURPOSE DISTRICTS	COUNTIES	TRANSIT ENTITIES	CITIES
0.61%	0.50%	0.78%	1.38%

#### FOOTNOTES

<sup>1</sup> These figures represent sales tax allocations made during each calendar year. Revenue is allocated to local governments two months after a customer pays taxes to a business.


<sup>2</sup> Entity counts and averages are as of December 2022.

RATES

<sup>3</sup> Average local sales tax rates are weighted by collection amounts and corresponding tax rates.

# **BUDGETING AND APPROPRIATIONS**

The Texas Constitution requires the Comptroller's office to estimate the amount of revenue available to the Legislature for general-purpose spending in each biennium. The Biennial Revenue Estimate (BRE) is published just before the start of each regular legislative session and revised as necessary at the beginning of each special session. The state constitution requires legislators to approve a balanced budget for state spending that may not become law until the Comptroller certifies that it is within available revenue.



#### General Appropriations Act — "The Budget"

The General Appropriations Act embodies the Texas state government's two-year budget.

State budget writers are required to limit spending growth from the current budget to the next. Under the constitutional spending limit, the growth rate of spending from tax revenue not dedicated by the state constitution must not exceed the estimated growth of the state's economy as determined by the Legislative Budget Board (LBB). Only majority votes by both the House and Senate can override the spending limit. A second statutory spending cap, created by Senate Bill 1336, 87th Legislature, Regular Session, limits the growth of consolidated general revenue appropriations to the estimated growth of the state's economy and requires a vote of three-fifths of each legislative chamber to exceed. For the 2024-25 biennium, the LBB approved a 12.33 percent cap for both spending limits.

#### **State Spending Decisions**

In recent years, the majority of state expenditures have gone toward:

- health and human services programs such as Medicaid, adult and child protection and assistance to the disabled and those in poverty;
- public education spending that supplements local property tax revenues;
- transportation, road and bridge maintenance and construction, and airports;
- higher education;
- law enforcement, courts and prisons;
- state government operations; and
- natural resources and state parks.

#### THE BUDGET PROCESS

IN BRIEF

**E**ach state agency prepares a detailed legislative appropriations request (LAR) itemizing the funding it seeks for the upcoming biennium.

After several reviews, hearings and approvals, the LBB uses the LARs to draft the general appropriations bill, which then is submitted to the Legislature.

**BIENNIAL REVENUE ESTIMATE** 

The Governor also submits an independently developed budget to the Legislature.

Prior to the legislative session, the Comptroller's office issues the **Biennial** Revenue Estimate, outlining funds to become available from taxes and other revenue sources for the biennium. Following the regular legislative session, the Comptroller's office reevaluates this estimate in light of changing economic conditions, as well as the fiscal impacts of any legislative changes. A Certification Revenue Estimate is published early in the new biennium that provides lawmakers with an updated picture of the state's expected fiscal condition during the two-year budget cycle.

#### **Budget Approval Steps**

- The Texas House Committee on Appropriations and the Senate Finance Committee simultaneously deliberate on the general appropriations bill. After the committees pass their versions of the bills, the full House and Senate consider each version.
- A conference committee of both House and Senate members works to combine the two versions into the final General Appropriations Act, which then is voted on by both chambers.

 Markada
 Bits Add
 Sigs Sg
 Markada

 Markada
 Bits Add

\$48.1 \$77,7

- Once approved, it goes to the Comptroller's office for final certification that the bill is within available revenue.
- The last step is the Governor's signature. Once signed, the bill becomes law, allocating the state's funds for two more years. The Governor may veto individual spending items within the budget.

## RESOURCES

#### **Monthly Revenue Watch**

COMPROLER TOLCOM	Real Constraints of Article
(M)	٩
THE COMPANY CONTRACTOR	
Transparency	
Inter Program	
MONTHLY STATE REVENUE WATCH	
MONTHLY STATE REVENUE WATCH	Associated Data Files 40 June
Inter Parente MONTINELY STATE REVENUE WATCH Interference of	
The Reveal MONTHLY STATE REVENUE WATCH and the state of the set form, have for an unit of the set form of the set of the set form.	All funds
Des Fouries MONTIFILY STAFE REVENUE WATCH annotates IP Search fan yn felan fan de fan it fan yn de fan yn de fan yn de Men Mante Nam Kerlen fan Staff Nam	No. Anna Anna Anna Anna Anna Anna Anna Ann

Net state revenue collections by source are posted monthly to the Comptroller's website.

#### Texas Taxes and Tax Publication webpages



The Comptroller's office maintains extensive online resources on more than 60 taxes, fees and assessments.

#### State Tax Automated Research (STAR) System

	strates formation . And the formation .	
-	theorem is a second second	Res Transformer
	Statement Barris of State	and Local
12100	Antonio in the fact for Annual Annual State	-
1	Disclation	
<b>a</b>	The location of their second s	The second second
-000	in the other price. The result for providing the important relationships of the set of an and the the law price of this provider to the provide the terms.	
100	Section 2 results to the score and all a set	The survey day
	which have \$10 has one part that but	Two of the lot of the
	The last processing and a dark to the second second	state encode to

An online policy resource center facilitating research on Texas tax law and tax policy.

#### Texas Tax Code

Acris Acrista Acrista Acrista	-
	Quark Links
in and in the second se	international destructions
- Tearfinement	100000.00

Select "Tax code" followed by the desired chapter and section to see specific statutes.

#### Revenue and Expenditures Dashboard




A powerful visualization tool providing a look into state government finance. Explore tabular data, charts and graphs through multiple viewing options.

#### **Annual Comprehensive Financial Report**



This report presents information on state assets, liabilities and revenue and expenditure details for all state funds, including those held outside the Texas Treasury (February 2023).

#### **Texas Annual Cash Report**



This report presents the state's financial condition; details revenues and expenditures on a cash basis; and shows revenue and expenditure details for all funds in the Texas Treasury (November 2022).

#### **Certification Revenue Estimate**


The Comptroller forecasts the amount of revenue available for spending during the current biennium based on the anticipated condition of the economy, incorporating changes to taxes and fees adopted by the Legislature during the previous session (July 2022).

#### **Tax Exemptions & Tax Incidence**




A legislatively required report estimating the value of exemptions, exclusions, discounts, deductions, special accounting methods, credits, refunds and special appraisals available under Texas' major state taxes and school property taxes (February 2023).

#### Sources of Revenue: A History of State Taxes and Fees in Texas



Providing a historical perspective, this guide reports on the current status of state revenue sources (January 2023).

#### **Biennial Revenue Estimate**



The Comptroller forecasts the amount of revenue available for spending each biennium, which legislators then use to craft the state's budget (January 2023).

#### Fiscal Size-Up



The Legislative Budget Board produces this biennial report: a single source of information on the budget, fiscal actions of each Legislature and the state's fiscal condition (March 2022). This report contains estimates and projections from the Comptroller's 2024-25 Biennial Revenue Estimate, based on available information, assumptions and estimates as of the date of the forecast. Assumptions involve judgments about future economic and market conditions and events that are difficult to predict. Actual results could differ from those predicted, and the difference could be material.

#### FOR ADDITIONAL COPIES, WRITE:

Texas Comptroller of Public Accounts P.O. Box 13528 Austin, Texas 78711-1440

This report is also available online at <u>comptroller.texas.gov/transparency/revenue.</u>

In compliance with the Americans with Disabilities Act, this document may be requested in alternative formats by emailing <u>transparency@cpa.texas.gov</u>.



GLENN HEGAR TEXAS COMPTROLLER OF PUBLIC ACCOUNTS

> PUBLICATION #96-1774 PRINTED FEBRUARY 2023